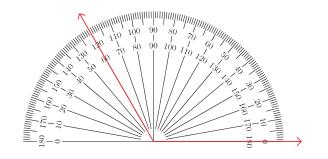
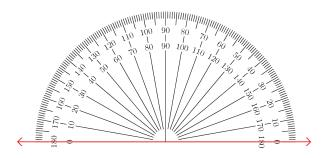
## Reading a Protractor

Measure and write down each angle below using the protractor. The first one has been done for you as an example.







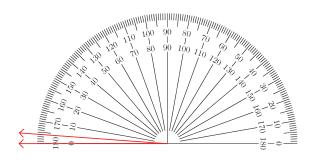
## PREVIEW

Please login or register to download the printable version of this worksheet.

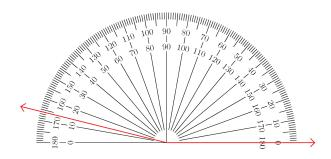
www.allkidsnetwork.com

3

+



5. \_\_\_\_\_



Ó. \_\_\_\_\_

## Reading a Protractor

Measure and write down each angle below using the protractor. The first one has been done for you as an example.

