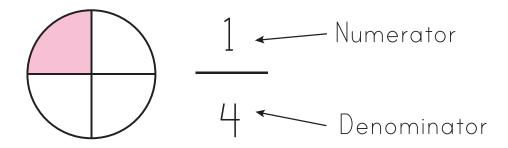

Numerator & Denominator

In a fraction, we call the top number the Numerator, and the bottom number the Denominator. Fill in the blanks below with the correct number.





Please login or register to download the printable version of this worksheet.

www.allkidsnetwork.com

4

| , | | |
|---|-----|---|
| i | - i | |
| | | |
| | | |
| | - 1 | |
| | | |
| | | |
| | - 1 | |
| | | |
| | | |
| | | , |
| | | |
| | - 1 | |
| | | |
| | | |

The Numerator is ; The Denominator is

| î | | | | | | | |
|---|--|--|--|--|--|--|--|
| î | | | | | | | |
| | | | | | | | |
| ٠ | | | | | | | |
| | | | | | | | |
| | | | | | | | |
| | | | | | | | |
| î | | | | | | | |
| i | | | | | | | |
| | | | | | | | |
| | | | | | | | |
| | | | | | | | |
| | | | | | | | |
| | | | | | | | |

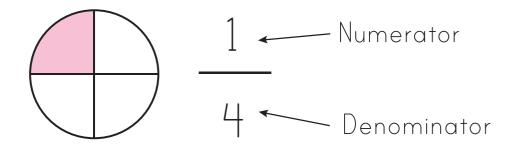
| | - | - | - | - | - | - | - | - | - | - | - | - | - | ٠ | ٠, | |
|----|---|---|---|---|---|---|---|---|---|---|---|---|---|---|----|--|
| i. | | | | | | | | | | | | | | | п | |
| | | | | | | | | | | | | | | | п | |
| | | | | | | | | | | | | | | | п | |
| ٠ | | | | | | | | | | | | | | | 0 | |
| | | | | | | | | | | | | | | | -0 | |
| | | | | | | | | | | | | | | | -0 | |
| ٠ | | | | | | | | | | | | | | | 0 | |
| | | | | | | | | | | | | | | | -0 | |
| | | | | | | | | | | | | | | | -0 | |
| | | | | | | | | | | | | | | | -0 | |
| ٠ | | | | | | | | | | | | | | | 0 | |
| ٠ | | | | | | | | | | | | | | | ч | |
| ٠ | | | | | | | | | | | | | | | ч | |
| | | | | | | | | | | | | | | | | |


The Numerator is ; The Denominator is



Numerator & Denominator

In a fraction, we call the top number the Numerator, and the bottom number the Denominator. Fill in the blanks below with the correct number.





Please login or register to download the printable version of this worksheet.

www.allkidsnetwork.com

4

The Numerator is 5; The Denominator is 7



<u>....</u>



1.....

The Numerator is 2; The Denominator is 15

| \bigcirc | |
|------------|--|
| _ | |

